#### 2021-22 Texas Academic Performance Report (TAPR)

District Name: HURST-EULESS-BEDFORD ISD

Campus Name: EULESS J H

Campus Number: 220916042

2022 Accountability Rating: A

**Distinction Designations:** 

Academic Achievement in ELA/Reading

Academic Achievement in Mathematics


Academic Achievement in Science


Academic Achievement in Social Studies

Top 25 Percent: Comparative Academic Growth

Top 25 Percent: Comparative Closing the Gaps

Postsecondary Readiness





#### Texas Education Agency 2021-22 Bilingual Education/English as a Second Language (Current EB Students/EL) (TAPR) EULESS J H (220916042) - HURST-EULESS-BEDFORD ISD - TARRANT COUNTY

Due to the cancellation of spring 2020 STAAR, 2022 and 2019 School progress and STAAR progress measure data are shown.


	School Year	State	District	Campus	Total Bilingual Education	BE-Trans Early Exit	BE-Trans	BE-Dual Two-Way	BE-Dual One-Way		Total ESL	ESL Content- Based	ESL Pull-Out	EB/EL with Parental Denial	Never EB/EL	Total EB/EL (Current)	Monitored & Former EB/EL
					STAAR	Performan	nce Rate b	y Subject	and Perfor	mance Leve	el						
All Grades All Subjects																	
At Approaches Grade Level or Above	2022	74%	86%	84%	-	-	-	-									

#### Texas Education Agency 2021-22 STAAR Participation (TAPR) EULESS J H (220916042) - HURST-EULESS-BEDFORD ISD - TARRANT COUNTY

	State	District	Campus	African American	Hispanic		American Indian	Asian	Pacific Islander	Two or More Races	Special Ed (Current)	Special Ed (Former)	ously	Non- Continu- ously Enrolled	Econ Disadv	EB EL (Current & Monitored)
					2022		Participati Grades)	on								
All€Tests						(7 till )	514400)									
Assessment Participant	99%	99%	100%	100%	100%	99%	88%	100%	100%	100%	99%	99%	100%	100%	100%	100%
Included in Accountability	93%	94%	94%	93%	95%	95%	65%	95%	92%	92%	96%	99%	98%	87%	94%	93%
Not Included in Accountability: Mobile	5%	4%	6%													

							Texas	Educati	on Ao	encv							
				EULE	SSJH(2	22091604	2) - HURST	-EULESS	B-BEDF	ORD ISD	- TARRA	NT COU	NTY				
													I WU				
							A.C.:					D ::	or		_		
							African			American		Pacific	More	Special	Econ		
ndan	ice R	ate															
)-21				95.0%	97.4%	97.4%	96.8%	97.3%	98.3%	,	* 99.6%	95.5%	97.0%	95.0%	96.9%	97.3%	
-20				98.3%	99.0%	98.8%	98.8%	98.8%	98.3%	,	* 99.7%	98.6%	98.9%	97.8%	98.7%	98.9%	
	Abse	nteei															
)-21				15.0%	6.8%	9.2%	10.7%	10.3%	6.0%	,	* 0.0%	17.5%	12.1%	20.3%	10.0%	9.5%	
	)rono	ut D	oto ((	2r 7 0)			*****										
Jai L	Jiopoi	ul K	ale (C	Gr 7-8)													
1-20				0.5%	0.2%	0.0%	0.0%	0.0%	0.0%	,	* 0.0%	0.0%	0.0%	0.0%	0.0%	0.0%	
					3.2.3	31373					2.0.0	2.2.2		0,010	0.0.0		
					l I	ı					ı			]			
														l l			
		_															
							l										
																	1 _
																	Pag

#### Texas Education Agency



# Texas Education Agency 2021-22 Graduation Profile (TAPR) EULESS J H (220916042) - HURST-EULESS-BEDFORD ISD - TARRANT COUNTY

			Campus Percent		State Count
G	raduates€(2020-21 Annual Gradu	ates)			
Total Graduates		-	-	1,633	358,842
By Ethnicity:					
African American		-	-	313	44,018
Hispanic		-	-	500	183,306
White		-			


# Texas Education Agency 2021-22 College, Career, and Military Readiness (CCMR) (TAPR) EULESS J H (220916042) - HURST-EULESS-BEDFORD ISD - TARRANT COUNTY

There is no data for this campus.

# Texas Education Agency 2021-22 CCMR-Related Indicators (TAPR) EULESS J H (220916042) - HURST-EULESS-BEDFORD ISD - TARRANT COUNTY

There is no data for this campus.

#### Texas Education Agency 2021-22 Other Postsecondary Indicators (TAPR)



# Texas Education Agency 2021-22 Staff Information (TAPR) EULESS J H (220916042) - HURST-EULESS-BEDFORD ISD - TARRANT COUNTY

	Campus	;		
Staff Information	Count/Average	Percent	District	State
Total Staff	78.7	100.0%	100.0%	100.0%
Professional Staff:	73.3	93.1%	67.7%	64.1%
Teachers	65.4	83.0%	53.3%	49.3%
Professional Support	5.0	6.3%	10.5%	10.7%
Campus Administration (School Leadership)	3.0	3.8%	2.8%	2.9%
Educational Aides:	5.4	6.9%	8.7%	11.1%
Librarians and Counselors (Headcount):				
Full-time Librarians	0.0	n/a	25.0	4,194.0
Part-time Librarians	1.0	n/a	0.0	607.0
Full-time Counselors	2.0	n/a	45.0	13,550.0
Part-time Counselors	0.0	n/a	0.0	1,176.0
Total Minority Staff:	19.5	24.8%	33.2%	52.1%
Teachers by Ethnicity:				
African American	7.8	12.0%	7.6%	11.2%
Hispanic	6.4	9.8%	14.2%	28.9%
White	48.1	73.6%	74.4%	56.4%
American Indian	2.0	3.1%	0.7%	0.3%
Asian	0.0	0.0%	2.2%	1.9%
Pacific Islander	0.0	0.0%	0.2%	0.1%
Two or More Races	1.0	1.5%	0.6%	1.2%
Teachers by Sex:				
Males	22.0	33.6%	19.0%	24.1%
Females	43.4	66.4%	81.0%	75.9%
Teachers by Highest Degree Held:				
No Degree	1.0	1.5%	0.4%	1.4%
Bachelors	41.0	62.7%	65.5%	72.6%
Masters				



